4viaSafe

EL-AP

LED Elevated Approach Light





Aviasafe GmbH

Factory

Frauenlob Str.8

DE 98597 Fambach Neue Wiese 2

Headoffice DE 60478 Frankfurt am Main/ Germany Tel +49 69 970 863 97



COMPLIANCE

Annex 14 - Volume I

FAA AC150/5345-46 & EB No.67D

EASA CS-ADR-DSN **IEC** TS 61827 NATO STANAG 3316 CAA CAP 168

APPLICATIONS

- Approach Centerline & Cross Bars & Side Rows
- Threshold & Wing Bars
- Runway End
- Stop Bars

FEATURES & BENEFITS

- LED Unidirectional Elevated Light.
- Average LED life of 60,000 hours at full intensity but over 100,000 hours in typical operating conditions.
- Very low energy consumption compared to halogen lights, resulting in a lower range of CCRs and transformers.
- Low life cycle costs due to the long LED lifespan.
- Operates on 3-step or 5-step ferroresonant or thyristor CCRs.
- In compliance with FAA & EASA standards.
- Fully compatible with existing Airfield Lighting infrastructure. Installation on the same mounting device as most conventional lights for a straightforward replacement.

- IP68: Dust-tight and protected against submersion in water.
- Designed with few mechanical parts, resulting in a more affordable price and allowing for longer maintenance intervals.
- Fully dimmable lights. The light output is variable, similar to a traditional halogen light, operating within the 2.8 A to 6.6 A range.
- The electronics are fully encapsulated.
- Optimized LED performance ensures there are no visual flickers.
- Built-in voltage surge and lightning protection.

INSTALLATION

The fixture can be installed on a baseplate or pipe elbow.

Refer to the user manual DC-MN-IN-EL

ENVIRONMENTAL CONDITIONS

Temperature: -45 °C to +55 °C

-49 °F to +131 °F

Humidity: Up to 100%

VOLUME & WEIGHT

Weight: 3.9 Kg Volume(m3): 0.009

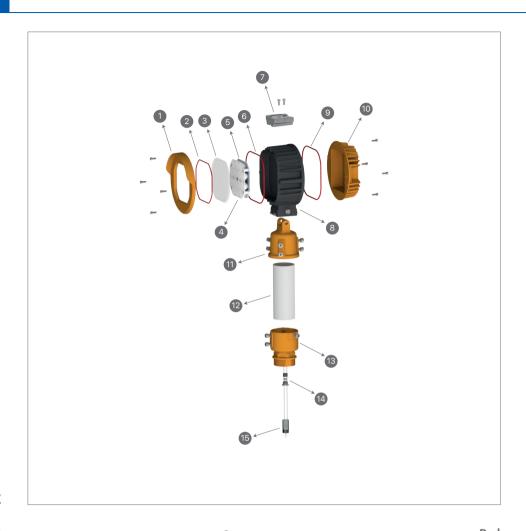




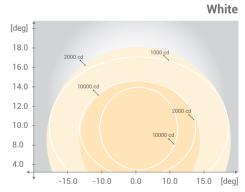
EL-AP LED Elevated Approach Light

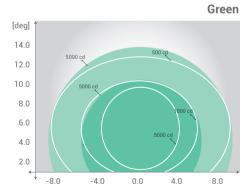
MAIN COMPONENTS OF THE LIGHT UNIT

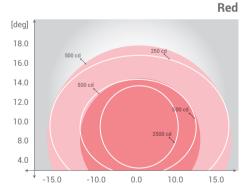
- 1. Front Body
- 2. O-Ring
- 3. Front Glass
- 4. TIR
- 5. LED PCB
- 6. O-Ring
- 7. Aiming Device
- 8. LED Module
- 9. O-Ring
- 10. Back Body
- 11. Aiming Support
- 12. Pipe (OD60 mm)
- 13. Breakable Coupling
- 14. Gland with Accessories
- 15. Lead Wire




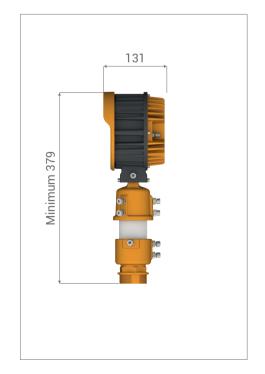
PHOTOMETRIC PERFORMANCE

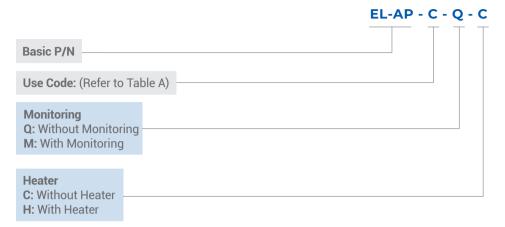












ELECTRICAL TABLE				
ТҮРЕ	Consumption at 6.6A	Power Factor		
		2.8A	6.6A	
Light White (w/o Heater)	38 VA	0.96	0.98	
Light White (with Heater)	53 VA	0.96	0.98	

TABLE A			
CODE	USE	COLOR	
С	Approach centreline and crossbars	WHITE	
R	Approach side row	RED	
Т	Threshold	GREEN	
W	Threshold wing bar	GREEN	
Е	Runway end	RED	
S	Stop bar	RED	

3